

## **B5102-Series Butterfly Valve**

Used in hygienic applications when you need a valve for isolation or control of the flow of product. The body acts as the clamp and the seat acts as the ferrule gasket.

They are found in the food processing, beverage, dairy, winery, brewery, pet products, and industrial markets.

#### Sizes

• 1", 1-1/2", 2", 2-1/2", 3", 4"

#### **Features**

- · Bi-directional flow
- All sizes use only 3/4" of line space
- 3-position reversible handle
- No need for clamps, gaskets, or welding
- Quick and easy installation (no special tools required)


#### **Specifications**

- · Standard connections: for use with clamp ferrules
- · Maximum pressure of valve:
  - 1" to 1-1/2" **140 PSI**
  - 2" to 2-1/2": **120 PSI**
  - 3": **100 PSI**
  - 4" 70 PSI
- Minimum line pressure (all sizes): 0.4" Hg vacuum at 68°F (-20°C)
- Operating temperature range: 15°F to 200°F (-9°C to 93°C)
- Product contact metal components: 316L stainless steel
- Non-product contact metal components: 304 stainless steel
- · Non-product contact other: PTFE
- · Product contact seals: EPDM, silicone, FKM
- Surface Finish
  - Product Contact Metal Components: ≤ 32 Ra
  - Non-Product Contact Metal Components: ≤ 64 Ra





## **B5102-Series Butterfly Valve - Part Number Key**



<sup>\*</sup>Only use a dash (-) in the part number if using a manual handle with no options, otherwise the dash is eliminated.

# **B5102-Series Butterfly Valve - Part Number Key**

B5102-Series Butterfly Valve Part Number Key		Series	Seat Material	Size	*	Actuation	Control Unit/ Feedback	Finish Optio
Example: B5102E150-A							reedback	
<u> </u>		B5102	E	150	-	A		
24VDC electric (75% duty cycle, oversized)	Υ							
Normally closed pneumatic rack &	Z							
pinion TP 12VDC electric (power open/								
power close)	1							
110VAC electric (power open/power close, undersized)	2							
Air to air pneumatic rack & pinion AL (oversized)	3							
Air to air pneumatic rack & pinion AL (double oversized)	4							
Normally closed pneumatic rack & pinion AL (double oversized)	5							
24VDC electric (4-20mA input/0-10V	6							
output modulating controller)  Control Unit/Feedback	Code							
None	blank	•						
Only available to be used with the fo	llowing							
actuation codes: F, G, and H	ı							
10-30VDC 12mm external prox, PNP,	01							
open/close, (qty 2), flying leads	01							
10-30 VDC 12mm external prox, NPN, open/close, (qty 2), flying leads	02							
10-30VDC 12mm external prox, PNP,								
open, (Qty 1), flying leads	03							
10-30VDC 12mm external prox, PNP,	04							
close, (Qty 1), flying leads								
10-30 VDC 12mm external prox,	05							
NPN, open, (qty 1), flying leads 10-30VDC 12mm external prox,								
	06							
PNP, open/close, (Qty 2), M12 quick disconnect	06							
10-30 VDC 12mm external prox,								
NPN, open/close, (qty 2), M12	07							
quick disconnect	07							
10-30VDC 12mm external prox, PNP,								
open, (Qty 1), M12 quick disconnect	08							
10-30VDC 12mm external prox, PNP,								
close, (qty 1), M12 quick disconnect	09							
10-30 VDC 12mm external								
prox, NPN, open, (qty 1), M12	10							
quick disconnect	10							
Only available to be used with the fo	llowina							
actuation codes: F, G, and H								
Burkert 8691, single acting,								
DeviceNet, multipin	11							
Burkert 8691, single acting,	10							
AS-i, multipin	12							
Burkert 8691, single acting,	10							
24VDC, multipin	13							
Burkert 8691, double acting,	1.4							
DeviceNet, multipin	14							
Burkert 8691, double acting,	4-							
AS-i, multipin	15							
Burkert 8691, double acting,								
24VDC, multipin	16							
= =,=	٠	1		_	_			

\*Only use a dash (-) in the part number if using a manual handle with no options, otherwise the dash is eliminated.



**Finish Options** 

Control Unit/

Feedback

**Actuation** 

Α

# **B5102-Series Butterfly Valve - Part Number Key**

**Seat Material** 

E

**Size** 

150

PE102-Series Butterfly Valve		
B5102-Series Butterfly Valve Part Number Key		Series
Example: B5102E150-A		
		B5102
Burkert 8691, without solenoid,	17	
24VDC, multipin Burkert 8692 positioner, 24VDC,		
4-20mA, multipin	18	
Burkert 8692 positioner, 24VDC,		
ATEX, multipin	62	
Burkert 8691, single acting, IO	64	
link, multipin	_	
Only available to be used with the fol	llowing	
actuation codes: J, K, L, M, N, and P		
Limit switch box, OPEN/CLOSE beacon, (2) SPDT mech. switches	19	
Limit switch box, OPEN/CLOSE		
beacon, (2) proximity SPDT switches	20	
Limit switch box, OPEN/CLOSE	0.1	
beacon, AS-I interface	21	
Only available to be used with the fol	llowing	
actuation codes: J, K, L, M, N, and P		
Rotary pneumatic positioner 3-15	22	
PSI input, no feedback Rotary pneumatic positioner <b>3-15</b>		
<b>PSI</b> input, (2) SPDT mech. switches	23	
for feedback	23	
Rotary pneumatic positioner <b>3-15</b>		
PSI input, 4-20mA for feedback	24	
Rotary electropneumatic positioner	25	
4-20mA input, no feedback	23	
Rotary electropneumatic positioner		
4-20mA input, (2) SPDT mech.	26	
switches for feedback Rotary electropneumatic positioner		
4-20mA input, 4-20mA for feedback	27	
Rotary electropneumatic positioner		
0-10v input, no feedback	28	
Rotary electropneumatic positioner		
0-10v input, (2) SPDT mech.	29	
switches for feedback		
Rotary electropneumatic positioner	30	
0-10v input, 4-20mA for feedback		
Single coil solenoid, 12VDC	31	
Single coil solenoid, 24VDC	32	
Single coil solenoid, 24VAC	33	
Single coil solenoid, 110VAC	34	
Single coil solenoid, 220VAC	35	
Single coil solenoid, 12VDC + option	- 55	
19 limit switch	36	
Single coil solenoid, 12VDC + option	0.7	
20 limit switch	37	
Single coil solenoid, 24VDC + option	38	
19 limit switch	50	
Single coil solenoid, 24VDC + option	39	
20 limit switch		
Single coil solenoid, 24VAC + option 19 limit switch	40	
13 IIIIII SWILCH		

<sup>\*</sup>Only use a dash (-) in the part number if using a manual handle with no options, otherwise the dash is eliminated.

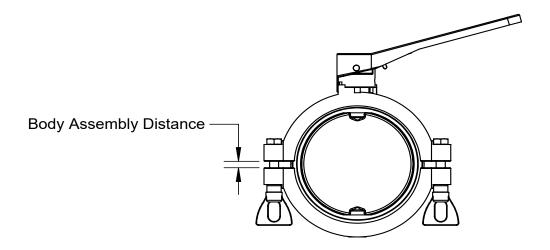
# **B5102-Series Butterfly Valve - Part Number Key**

B5102-Series Butterfly Valve Part Number Key		Series	Seat Material	Size	*	Actuation	Control Unit/ Feedback	Finish Option
<b>Example: B5102E150-A</b>		B5102	Е	150	-	A		
Single coil solenoid, 24VAC + option 20 limit switch	41					, , ,		
Single coil solenoid, 110VAC + option 19 limit switch	42							
Single coil solenoid, 110VAC + option 20 limit switch	43	-						
Single coil solenoid, 220VAC + option 19 limit switch	44	-						
Single coil solenoid, 220VAC + option 20 limit switch	45	-						
Limit switch box with integral solenoid, AS-i, 24VDC	46	-						
Rotary electropneumatic positioner 4-20mA input, no feedback, explosion proof	48							
V200 rotary electropneumatic positioner 4-20mA input, 4-20mA feedback	49							
Limit switch box, OPEN/CLOSE beacon, (2) proximity SPDT switches, explosion proof	50							
Single coil solenoid, 12VDC + option 19 limit switch+ pre-wired	51							
Single coil solenoid, 12VDC + option 20 limit switch+ pre-wired	52							
Single coil solenoid, 24VDC + option 19 limit switch+ pre-wired	53							
Single coil solenoid, 24VDC + option 20 limit switch+ pre-wired	54							
Single coil solenoid, 24VAC + option 19 limit switch+ pre-wired	55							
Single coil solenoid, 24VAC + option 20 limit switch+ pre-wired	56							
Single coil solenoid, 110VAC + option 19 limit switch+ pre-wired	57							
Single coil solenoid, 110VAC + option 20 limit switch+ pre-wired	58							
Single coil solenoid, 220VAC + option 19 limit switch+ pre-wired	59							
Single coil solenoid, 220VAC + option 20 limit switch+ pre-wired	60							
Mount actuator rotated 90 degrees Limit switch box, OPEN/CLOSE	61							
beacon, (2) proximity SPDT switches, 24VDC single coil solenoid, explosion proof	63							
Limit switch box, OPEN/CLOSE beacon, (2) mechanical SPDT switches, explosion proof	65							
Finish Options	Code							
32 Ra mechanical (standard)	blank	<b>—</b>						
25 Ra mechanical	В							
20 Ra mechanical	С	1						
15 Ra mechanical	D							
	_	I						

<sup>\*</sup>Only use a dash (-) in the part number if using a manual handle with no options, otherwise the dash is eliminated.



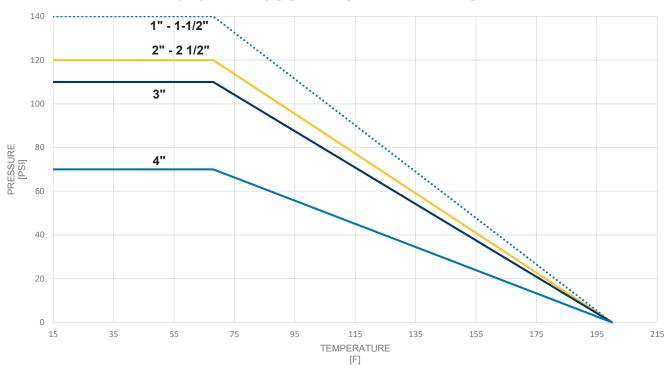
# B5102-Series Butterfly Valve - Break Torque, Pressure Rating, Flow Coefficient, Body Assembly, and Weight



Size	Break Torque (in-lbs)	Pressure Rating (PSI)	Flow Coefficient (Cv)	Body Assembly Distance (in)	Weight with Handle (lbs)
1"	35	140	23	0.084	1.5
1-1/2"	40	140	80	0.088	2
2"	60	120	230	0.094	2.5
2-1/2"	80	120	264	0.082	3
3"	215	100	372	0.109	4
4"	495	70	800	0.083	6

# **B5102-Series Butterfly Valve - Pressure Temperature Chart**

**B5102 PRESSURE VS. TEMPERATURE** 



1" - 1-1/2" Pressure Temperature Relation

Temperature (°F)	Pressure PSI
15	140
68	140
200	0

2" - 2-1/2" Pressure Temperature Relation

Temperature (°F)	Pressure PSI
15	120
68	120
200	0

**3" Pressure Temperature Relation** 

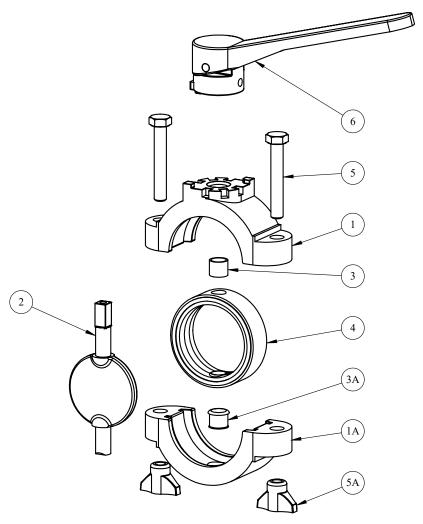
Temperature (°F)	Pressure PSI
15	110
68	110
200	0

**4" Pressure Temperature Relation** 

Temperature (°F)	Pressure PSI
15	70
68	70
200	0

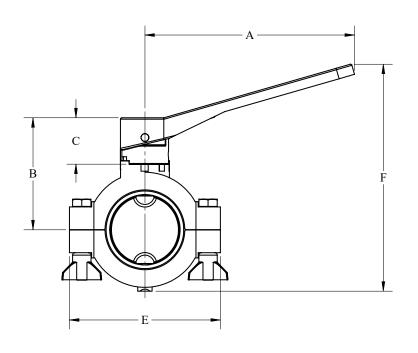


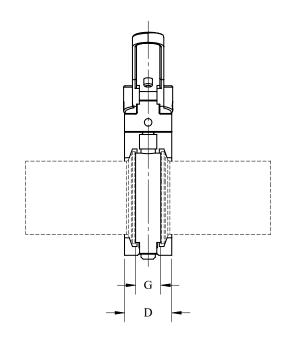
# **B5102-Series Butterfly Valve - Bill of Materials**



Item #	Size	Part #	Description	Material	Qty
1	all	see repair kit	upper body half	CF8	1
1a	all	see repair kit	lower body half	CF8	1
	1"	B5102-DSC100	disc	316L SS	1
	1-1/2"	B5102-DSC150	disc	316L SS	1
0	2"	B5102-DSC200	disc	316L SS	1
2	2-1/2"	B5102-DSC250	disc	316L SS	1
	3"	B5102-DSC300	disc	316L SS	1
	4"	B5102-DSC400	disc	316L SS	1
0	1" - 2-1/2"	B5102-100-250UB	upper bushing	PTFE	1
3	3" - 4"	B5102-300-400UB	upper bushing	PTFE	1
	1" - 2-1/2"	B5102-100-250LB	lower bushing	PTFE	1
За	3" - 4"	B5102-300-400LB	lower bushing	PTFE	1
4	all	see repair kit	seat	see repair kit	1
5	all	see repair kit	bolts	see repair kit	2
5a	all	see repair kit	wing nuts	see repair kit	2
	1" - 2-1/2"	B5102-SH100-250	handle assembly	CF8	1
6	3" - 4"	B5102-SH300-400	handle assembly	CF8	1

**B5102-Series Butterfly Valve - Dimensions** 





Size	A (in)	B (in)	C (in)	D (in)	E (in)	F (in)	G (in)
1"	5.6	2.8	1.3	1.3	3.6	5.6	0.7
1-1/2"	5.6	2.8	1.3	1.3	3.6	5.6	0.7
2"	5.6	3	1.3	1.3	4.1	6.1	0.7
2-1/2"	5.6	3.3	1.3	1.3	4.6	6.6	0.7
3"	5.6	3.6	1.3	1.3	5.3	7.1	0.7
4"	5.6	4.1	1.3	1.3	6.4	8.2	0.7



# **B5102-Series Butterfly Valve - Repair Kits**

Valve Size	Red Silicone	Black EPDM	Brown FKM	Replacement Handle Part #	Replacement Bolt/Nut Kit Part #	Replacement Housing Kit Pat #
1"	B5102-RKS100	B5102-RKE100	B5102-RKV100	B5102-SH100-250	B5102-BN100-250	B5102-HSG100
1-1/2"	B5102-RKS150	B5102-RKE150	B5102-RKV150	B5102-SH100-250	B5102-BN100-250	B5102-HSG150
2"	B5102-RKS200	B5102-RKE200	B5102-RKV200	B5102-SH100-250	B5102-BN100-250	B5102-HSG200
2-1/2"	B5102-RKS250	B5102-RKE250	B5102-RKV250	B5102-SH100-250	B5102-BN100-250	B5102-HSG250
3"	B5102-RKS300	B5102-RKE300	B5102-RKV300	B5102-SH300-400	B5102-BN300-400	B5102-HSG300
4"	B5102-RKS400	B5102-RKE400	B5102-RKV400	B5102-SH300-400	B5102-BN300-400	B5102-HSG400

Red silicone kit contains: (1) silicone seat, (2) PTFE bushings Black EPDM kit contains: (1) EPDM seat, (2) PTFE bushings Brown FKM kit contains: (1) FKM seat, (2) PTFE bushings Handle kit contains: (1) CF8M handle Bolt/nut kit contains: (2) 304 wing nuts, (2) 304 steel bolts

Housing kit contains: (1) upper body half, (1) lower body half

Notes



#### **Limited Warranty**

DIXON VALVE & COUPLING COMPANY, LLC (herein called "Dixon") warrants the products described herein and manufactured by Dixon to be free from defects in material and workmanship for a period of one (1) year from date of shipment by Dixon under normal use and service. Its sole obligation under this warranty being limited to repairing or replacing, as hereinafter provided, at its option any product found to Dixon's satisfaction to be defective upon examination by it, provided that such product shall be returned for inspection to Dixon's factory within three (3) months after discovery of the defect. The repair or replacement of defective products will be made without charge for parts or labor. This warranty shall not apply to: (a) parts or products not manufactured by Dixon, the warranty of such items being limited to the actual warranty extended to Dixon by its supplier; (b) any product that has been subject to abuse, negligence, accident, or misapplication; (c) any product altered or repaired by others than Dixon; and (d) normal maintenance services and the replacement of service items (such as washers, gaskets, and lubricants) made in connection with such services. To the extent permitted by law, this limited warranty shall extend only to the buyer and any other person reasonably expected to use or consume the goods who is injured in person by any breach of the warranty. No action may be brought against Dixon for an alleged breach of warranty unless such action is instituted within one (1) year from the date the cause of action accrues. This limited warranty shall be construed and enforced to the fullest extent allowable by applicable law.

Other than the obligation of Dixon set forth herein, Dixon disclaims all warranties, express or implied, including but not limited to any implied warranties of merchantability or fitness for a particular purpose, and any other obligation or liability. The foregoing constitutes Dixon's sole obligation with respect to damages, whether direct, incidental, or consequential, resulting from the use or performance of the product.

Some products and sizes may be discontinued when stock is depleted or may require a minimum quantity for ordering.

#### **Limits of Liability**

This brochure is intended as a product offering. It is not intended to be a user or technical manual. Information in this brochure is subject to change without notice. All users and distributors of products sold through this brochure should contact Dixon with questions of use, compatibilities, coupling procedures, and life of product. Our full-time engineering and test staff are always available to recommend uses and to assist distributors and users with any questions.



## Safety



Safety logos, which appear throughout our catalog, are used as a reminder that the user should carefully review for the appropriateness of the product for the media, application, and environment in which it will be used.

NOTE: Because of the health hazards associated with contamination and lead content in drinking water systems, Dixon couplings, unless otherwise specifically approved, are not recommended for potable water service and should not be used in applications where drinking water will contact the wetted surfaces of the coupling.

All Dixon products are shipped in cartons with the following warning:

"WARNING: This product contains lead, a chemical known to the State of California to cause cancer and birth defects or other reproductive harm."

#### **Trademark**

Delrin® and Zytel® are registered trademarks of E.I. duPont Nemours and Company.

Kalrez® is a registered trademark of DuPont Dow Elastomers.

All other trademarks appearing in the Dixon illustrated product list are the property of their respective owners.

## Copyright

Copyright © 2024 by Dixon Valve & Coupling Company, LLC

All rights reserved. This book is copyrighted material. Use, reproduction or copying of it by anyone other than Dixon® is strictly forbidden without its express written consent.

NOTE: Reasonable care has been taken in preparing this catalog. Dixon Valve & Coupling Company, LLC reserves the right to make corrections.



## **Dixon Sanitary**

N25 W23040 Paul Road, Pewaukee, WI 53072

Phone: 800.789.1718 Fax: 800.789.4046

Email: sanitarysales@dixonvalve.com

dixonvalve.com



© 2024 DVCC

Printed in the USA

DSEPRG2024\_B5102